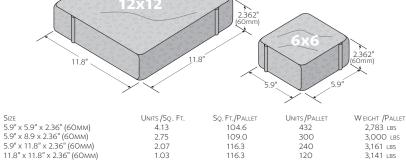


**Timberwood Blend** 



Pre-Ledge Rock™ comes in four sizes complimentary sizes. Use them to create patterns or a completely random look. Ledge Rock™ has a cut stone appearance that complements any outdoor setting.

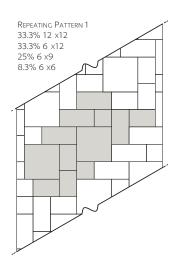


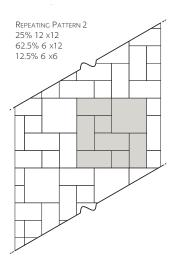
## **Specifications**

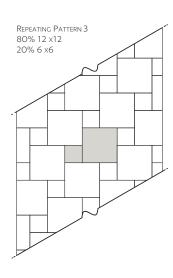
Pre-Ledge Rock™ is produced using a "no-slump" concrete mix, made under extreme pressure and high frequency vibrations. Unit pavers will meet or exceed the requirements established in the ASTM C936 (standard specification for interlocking concrete paving units). Requirements of this standard include an average compressive strength of 8,000 psi, average absorption no greater than 5%.

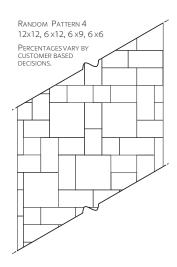


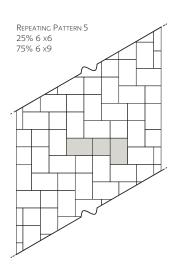
## Laying Patterns

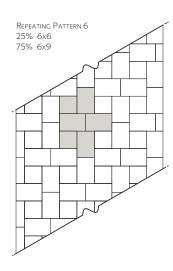














Available at:

